

# APPENDIX A QUESTIONNAIRE

Org	anization Name
Nar	ne of the Interviewee
Des	ignationYears of Experience
Par	t 1: Acquisition Phase
	For: Planning Engineers of Power Utility
1.	How do you plan power transformer in order to acquire it?
	i.) Designed Load Demand ii.) Actual Load Demand
2.5	List all the major activities that are performed to acquire new power transformer.
3.	How do you derive designed load demand of each power transformer for the next 20
	years?
4.	What are the factors associated with the load violation of power transformer in the
	early stage of their life cycle?
	<u>menukaankiaenkilki</u>
	right <sup>9</sup> by Chiang Mai University
5.	List all the services provided by the supplier that you have included in the bidding
	documents.

6.	What are the documents and drawings of power transformer that you have received from the supplier during procurement?
	For: Manufacturer/Supplier of Power Transformer
7.	What are the factors associated with the total cost of power transformer?
8.	List all the activities that you have done during the acquisition phase of power transformer.
9.	What is the contribution of each factor (in percentage) to the total cost of power transformer?
10.	For how long, you need to hire supervisor or experts for conducting the following
	tasks of each power transformer. (Express in days)
	i.) Installation
	ii.)
	iii.)Training
	Does it depend on the capacity of power transformer?
	i.) Yes

# Part 2: Operation and Maintenance Phase

For. Operation & Maintenance Engineers/ recumcians of rower Cunty
11. How much have you planned yearly for the normal operation and maintenance of
power transformers? Express in percentage.
12. How do you operate and maintain the power transformer on the network?
13. List all the skills that are required for the operation and maintenance engineers/technicians.
14. What are the necessary information/knowledge required about the pow transformer for better operation and maintenance?

ลิ**บสิทธิ์มหาวิทยาลัยเชียงใหม**่ Copyright<sup>©</sup> by Chiang Mai University All rights reserved

#### **APPENDIX B**

# KNOWLEDGE REPRESENTATION of PT

The knowledge associated with power transformer is captured from interviewing with senior engineers, supervisors and technicians who have been operating on power transformers and is represented with knowledge-mapping. It is categorized into three parts: domain, task and inference knowledge based on hidden or reusable knowledge of power transformer.

# B.1 Domain Knowledge

### **B.1.1 Commissioning**

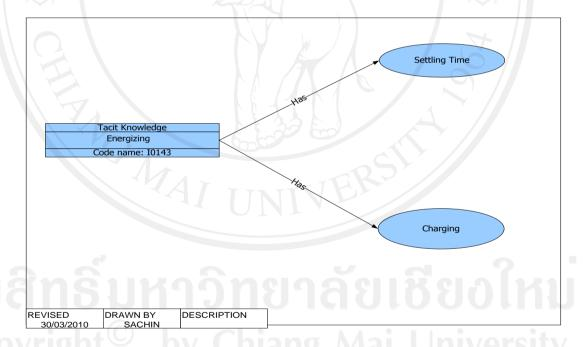


Figure B.1 Energizing Knowledge of PT.

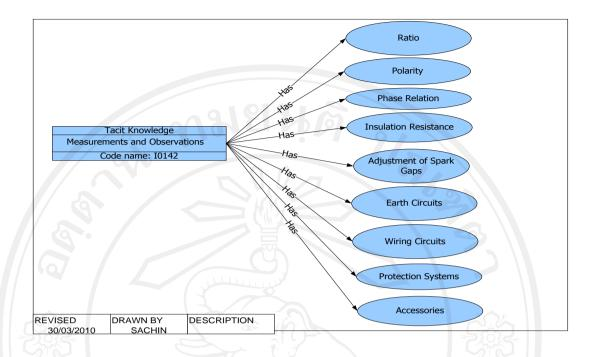


Figure B.2 Measurements and Observation Knowledge of PT.

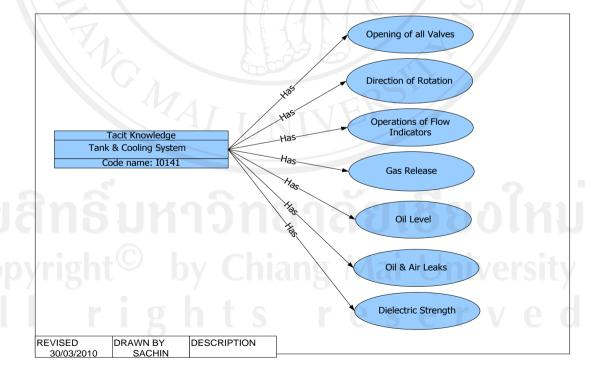


Figure B.3 Tank and Cooling System Knowledge of PT.

# **B.1.2** Engineering

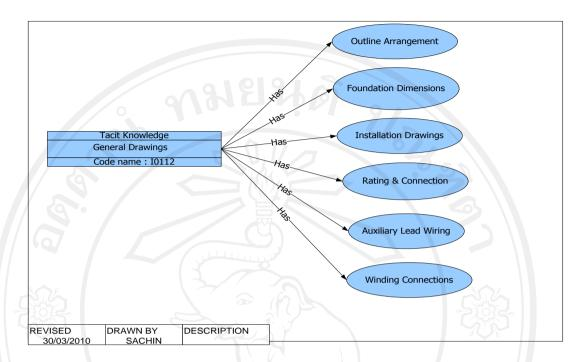


Figure B.4 General Drawings Knowledge of PT.

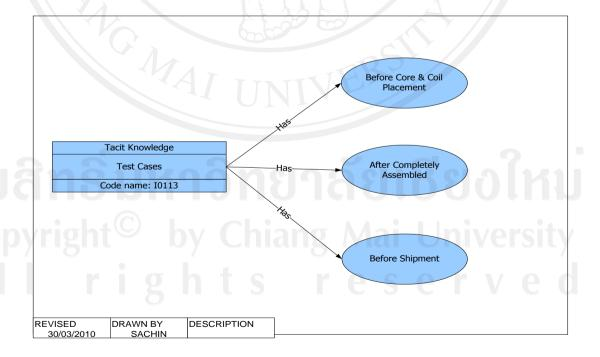


Figure B.5 Test Cases Knowledge of PT.

# **B.1.2** Transportation

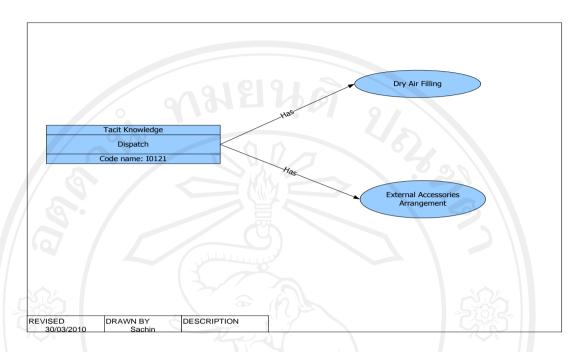


Figure B.6 Dispatch Knowledge of PT.

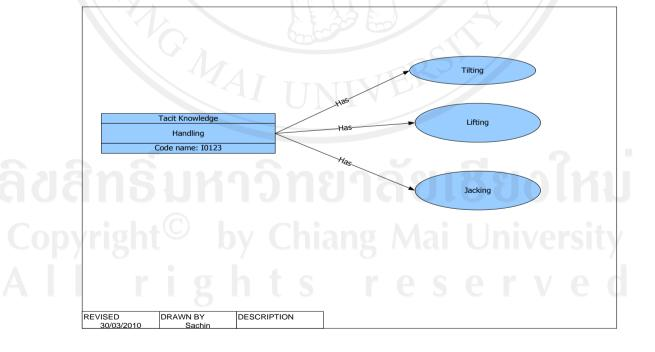


Figure B.7 Handling Knowledge of PT.

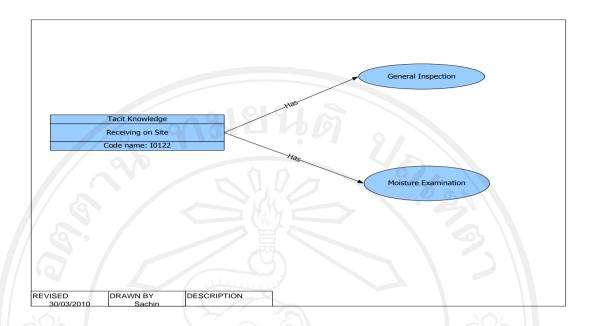


Figure B.8 Receiving on Site Knowledge of PT.

### **B.1.3** Installation

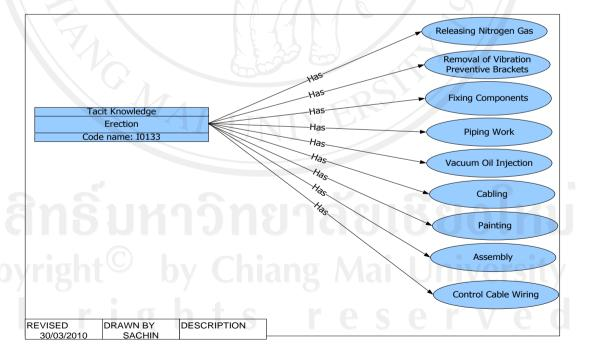


Figure B.9 Erection Knowledge of PT.

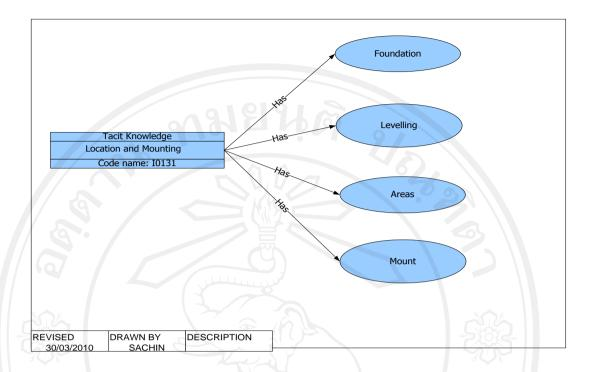


Figure B.10 Location and Mounting Knowledge of PT.

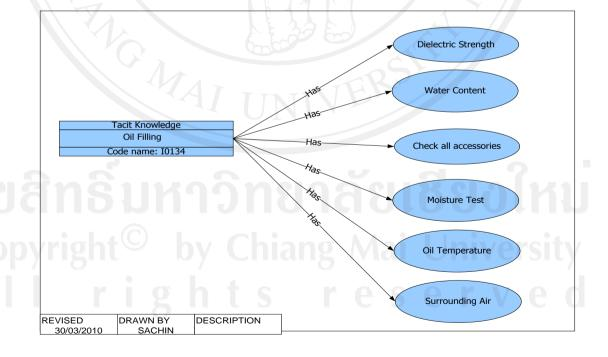


Figure B.11 Oil Filling Knowledge of PT.

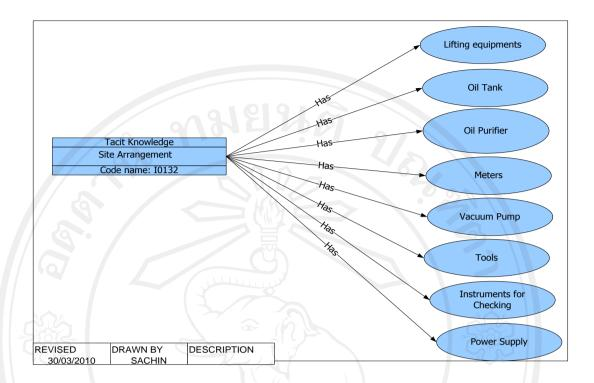


Figure B.12 Site Arrangement Knowledge of PT.

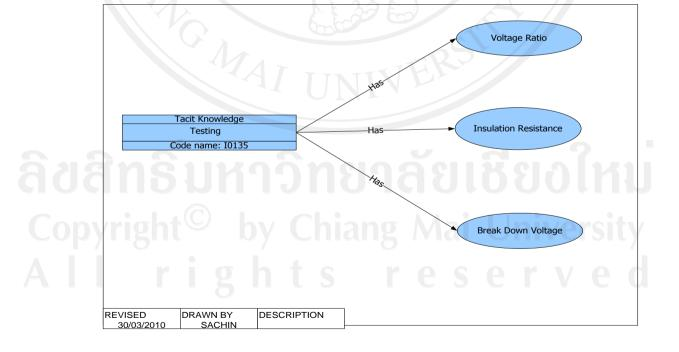


Figure B.13 Testing Knowledge of PT.

#### **B.1.4** Corrective Maintenance

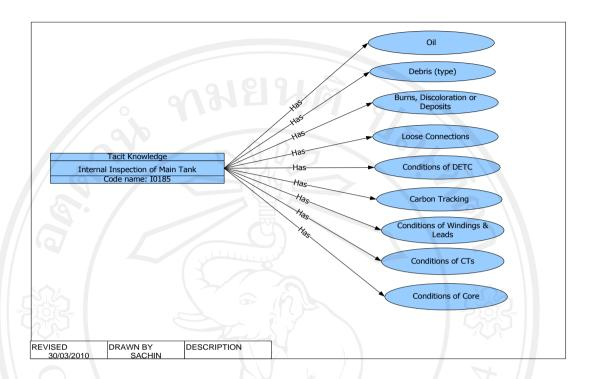


Figure B.14 Internal Inspection of Main Tank Knowledge of PT.

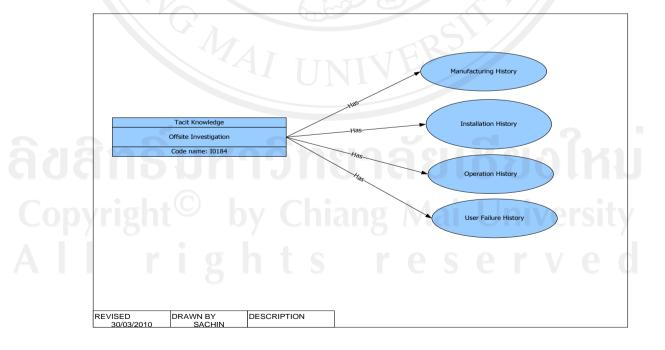


Figure B.15 Onsite Investigation Knowledge of PT.

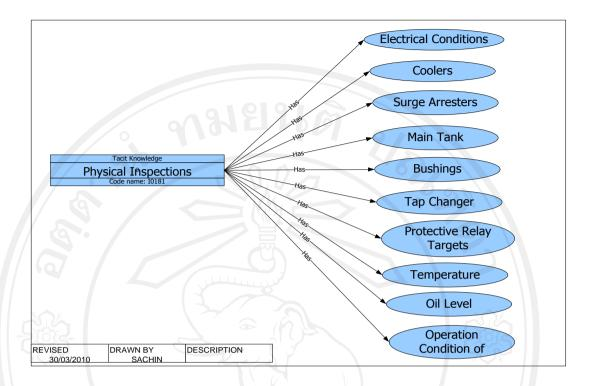


Figure B.16 Physical Inspections Knowledge of PT.

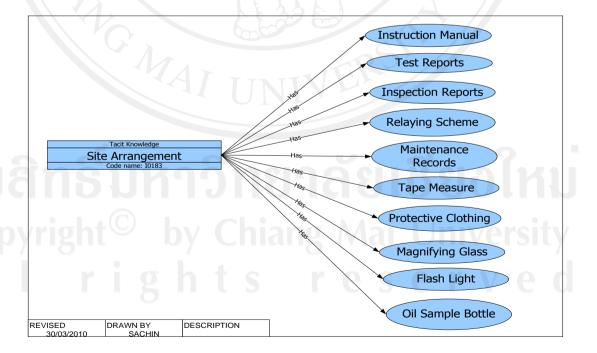


Figure B.17 Site Arrangement Knowledge of PT.

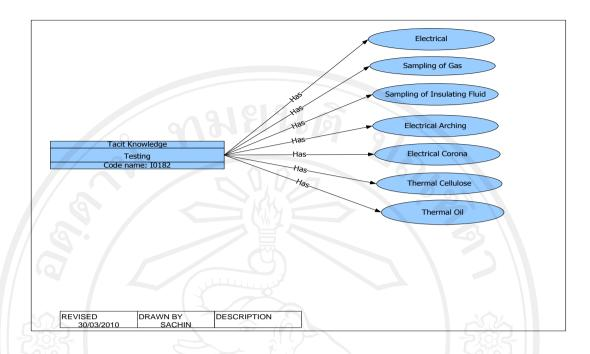


Figure B.18 Testing Knowledge of PT.

### **B.1.5** Preventive Maintenance

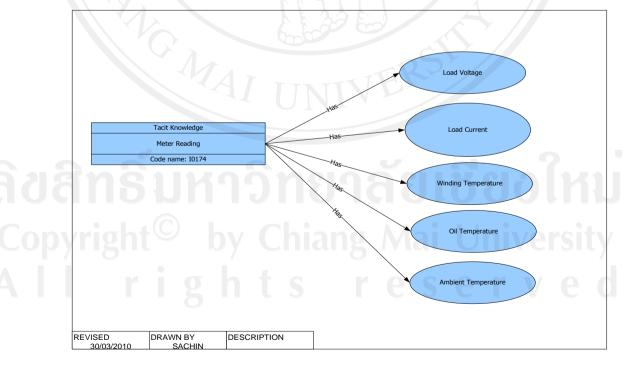


Figure B.19 Meter Reading Knowledge of PT.

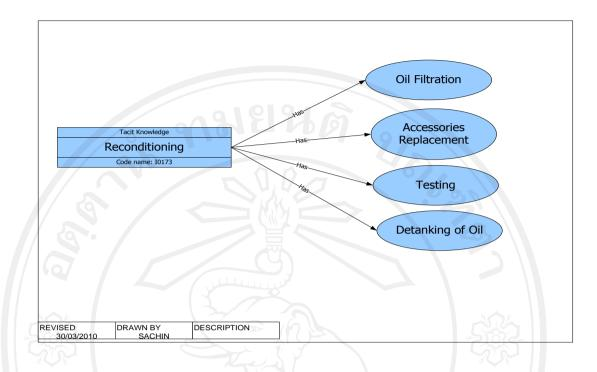


Figure B.20 Reconditioning Knowledge of PT.

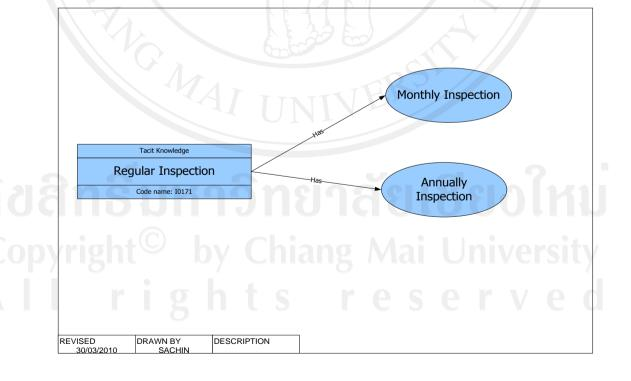


Figure B.21 Regular Inspection Knowledge of PT.

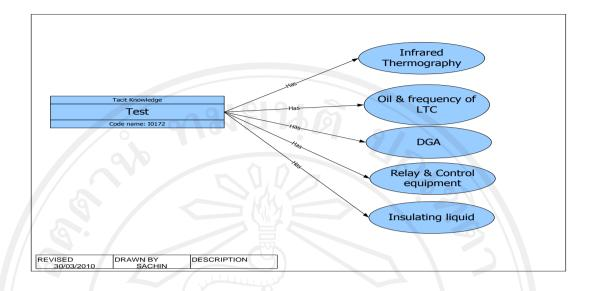


Figure B.22 Test Knowledge of PT.

# **B.1.6 Visual Inspection**

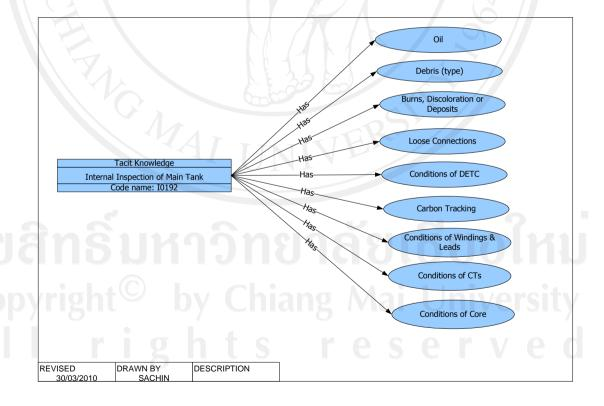


Figure B.23 Internal Inspection of Main Tank Knowledge of PT.

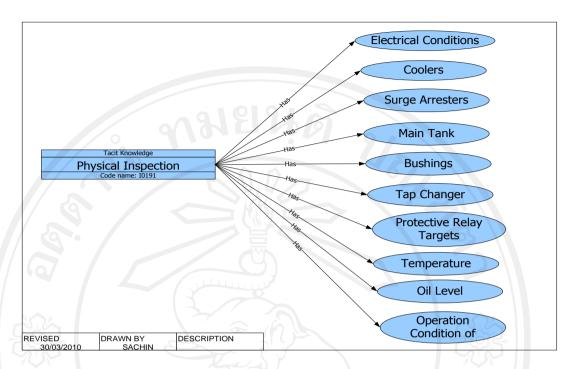


Figure B.24 Physical Inspection Knowledge of PT.

# **B.1.7 Training**

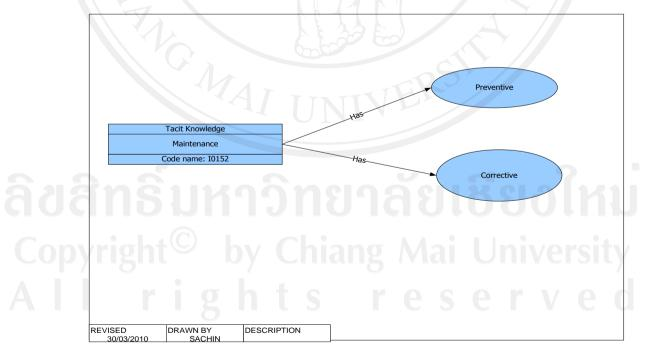


Figure B.25 Maintenance Knowledge of PT.

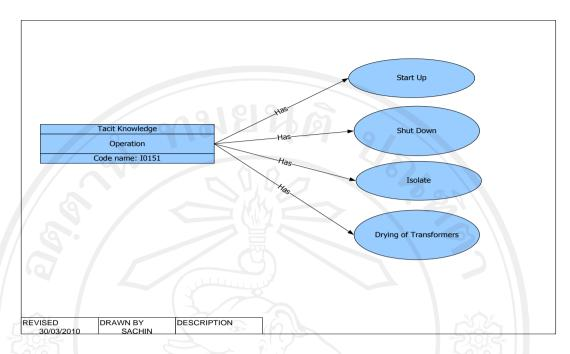


Figure B.26 Operation Knowledge of PT.

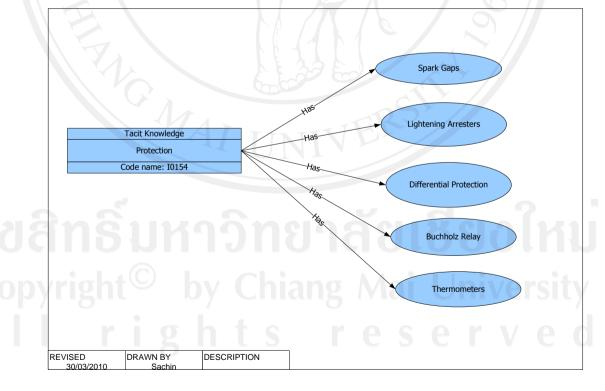


Figure B.27 Protection Knowledge of PT.

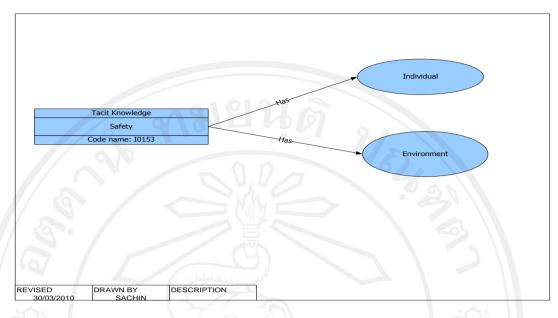


Figure B.28 Safety Knowledge of PT.

# B.2 Inference Knowledge

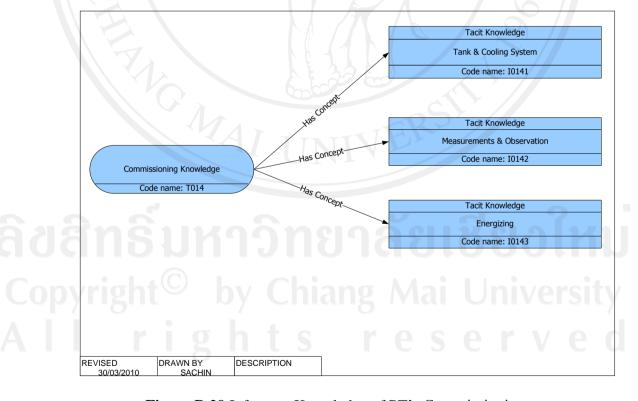


Figure B.29 Inference Knowledge of PT's Commissioning.

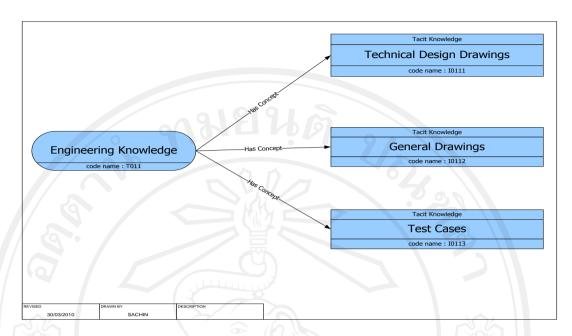


Figure B.30 Inference Knowledge of PT's Engineering.

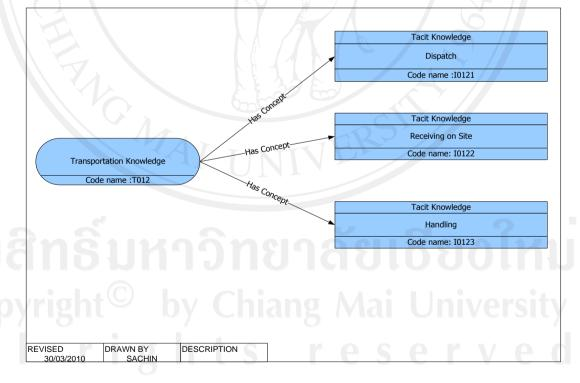


Figure B.31 Inference Knowledge of PT's Transportation.

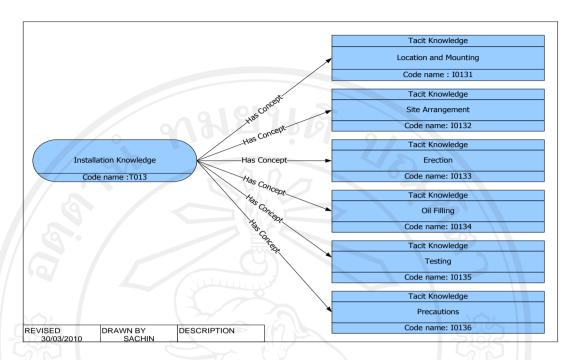


Figure B.32 Inference Knowledge of PT's Installation.

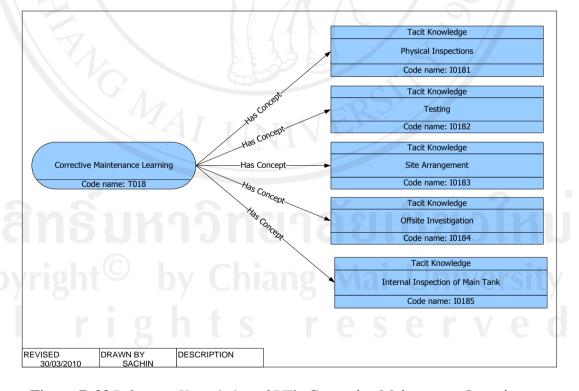


Figure B.33 Inference Knowledge of PT's Corrective Maintenance Learning.

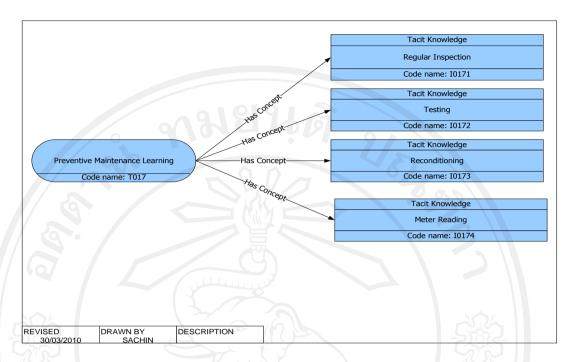


Figure B.33 Inference Knowledge of PT's Preventive Maintenance Learning.

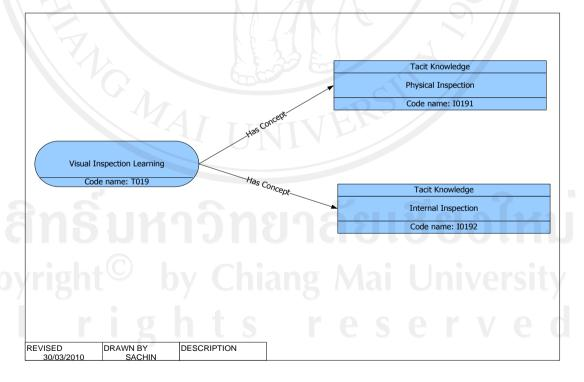


Figure B.34 Inference Knowledge of PT's Visual Inspection Learning.

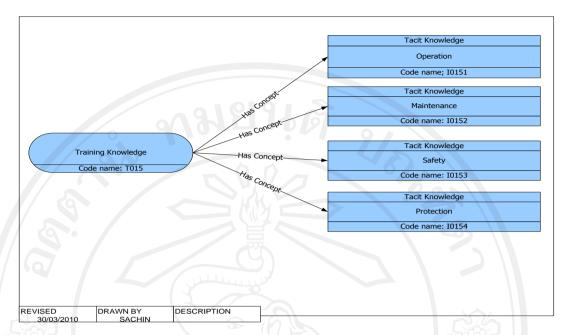


Figure B.35 Inference Knowledge of PT's Training.

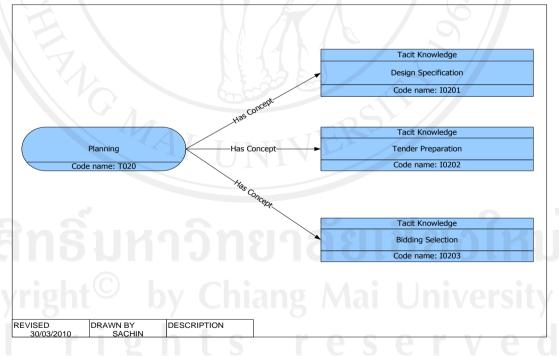


Figure B.36 Inference Knowledge of PT's Planning.

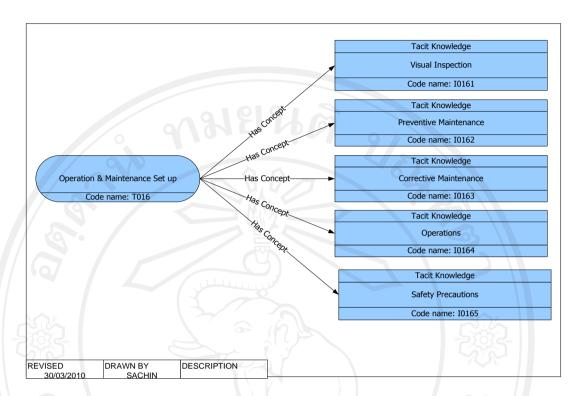


Figure B.37 Inference Knowledge of PT's Operation and Maintenance Set Up.

# ลิบสิทธิ์มหาวิทยาลัยเชียงใหม่ Copyright<sup>©</sup> by Chiang Mai University All rights reserved

#### **APPENDIX C**

# SIMULATION SOFTWARE

With the use of simulation software, the obtained results from the four case studies are presented through snapshots in section C.2 and the database of power transformer consists of multiple tables shown in section C.1.

#### C.1 Snapshots of Database of Power Transformer

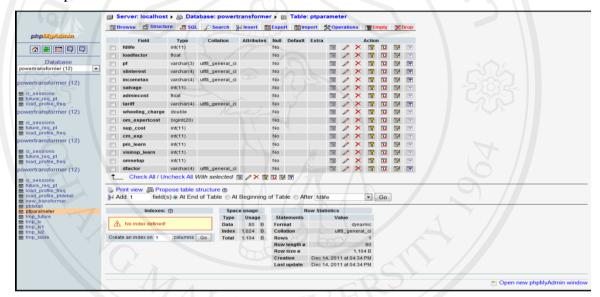


Figure C.1 PT's Parameters Table.

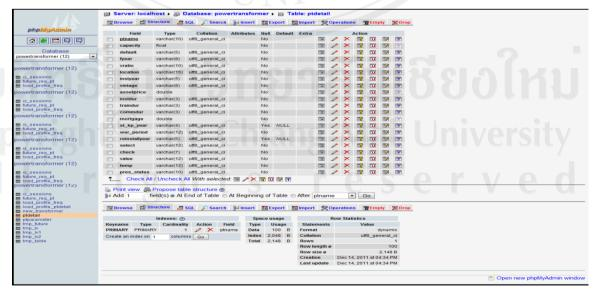


Figure C.2 Data Table of Network PT.

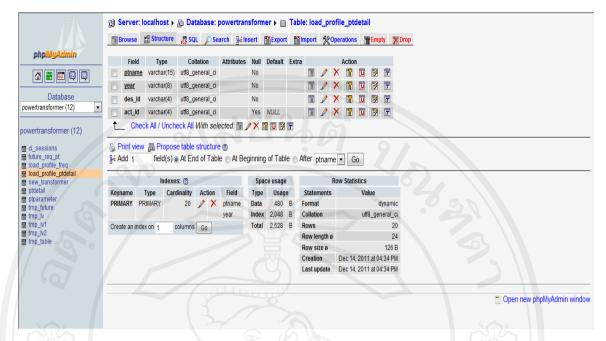


Figure C.3 Load Profile Table of Network PTs.

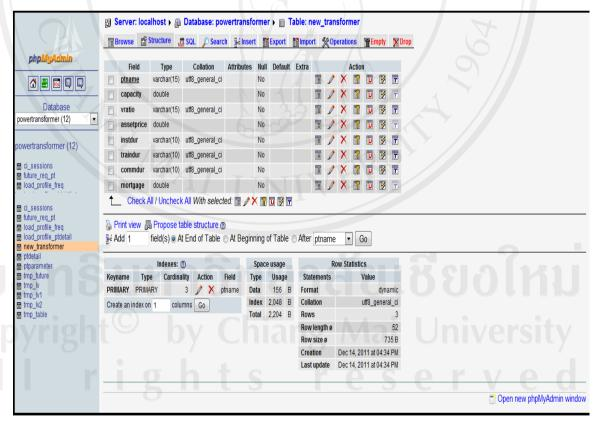


Figure C.4 Data Table of New PT.

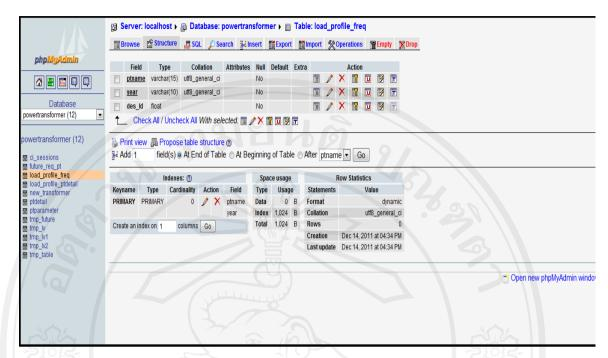


Figure C.5 Load Profile Table of Future Requirement PT.

### C.2 Snapshots of Results

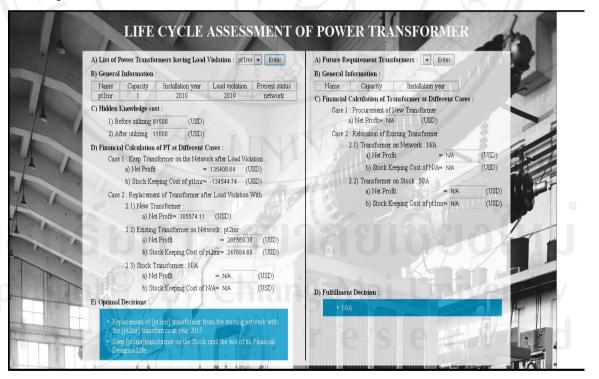


Figure C.6 Decision on Pt1mr in case II.

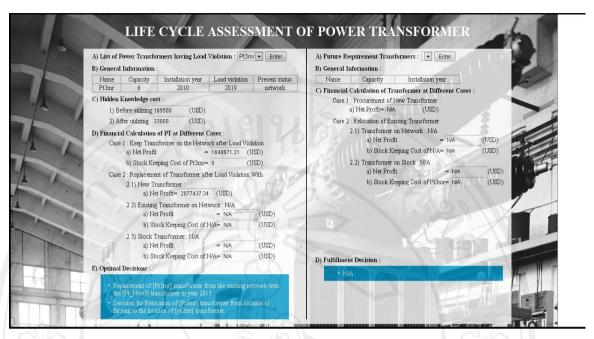
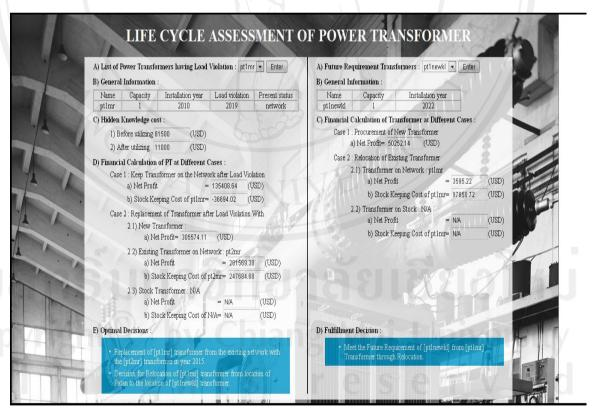


Figure C.7 Decision on Pt3mr in case II.



**Figure C.8** Decision on Pt1mr and Pt1newkl in case III.

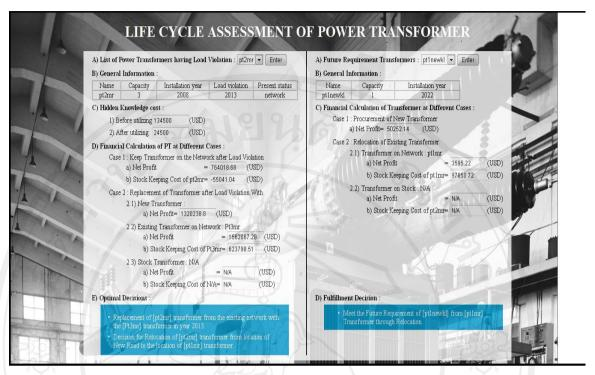


Figure C.9 Decision on Pt2mr and Pt1newkl in case III.

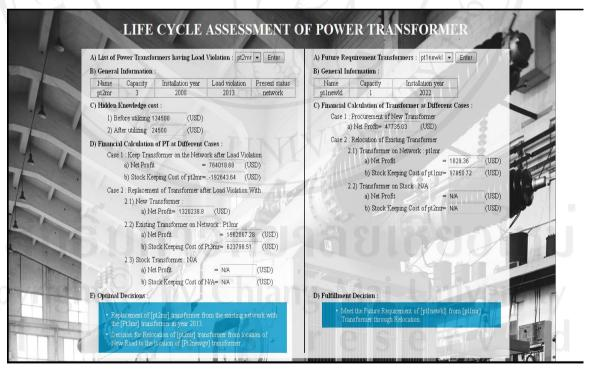


Figure C.10 Decision on Pt2mr and Pt1newkl in case IV.

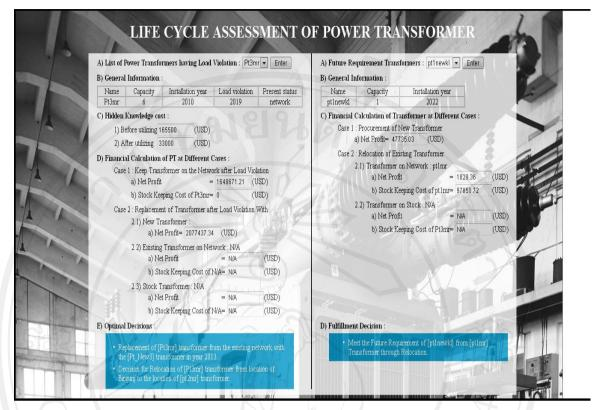


Figure C.11 Decision on Pt3mr and Pt1newkl in case IV.

ลิขสิทธิ์มหาวิทยาลัยเชียงใหม่ Copyright<sup>©</sup> by Chiang Mai University All rights reserved

#### **CURRICULUM VITAE**

Name Mr. Sachin Sharma Bhandari

**Date of Birth** 6<sup>th</sup> May, 1977

### **Educational Background**

2000 Bachelor Degree in Electrical and Electronics

Engineering, Kathmandu University, Kathmandu, Nepal

2005 Master Degree in Information Technology, Kathmandu

University, Kathmandu, Nepal

### **Working Experience**

2000-Present: Kantipur Engineering College, Kathmandu,

Nepal

Position: Faculty Member

# ลิขสิทธิ์มหาวิทยาลัยเชียงใหม่ Copyright<sup>©</sup> by Chiang Mai University All rights reserved